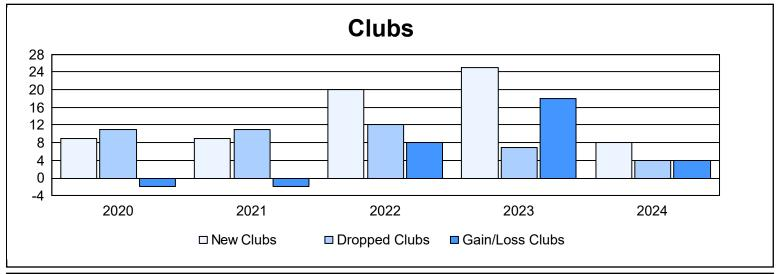
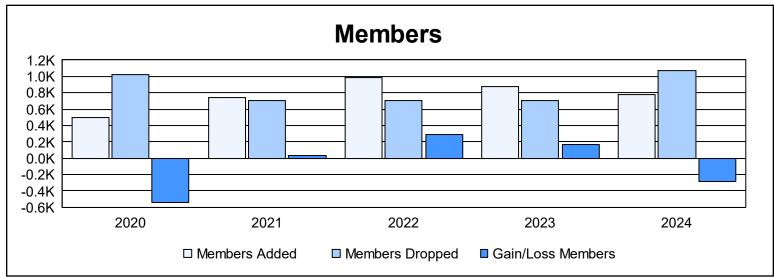
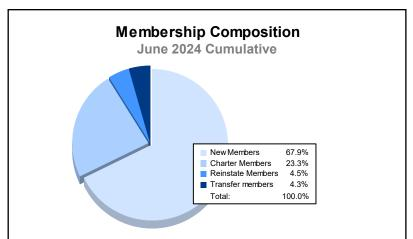
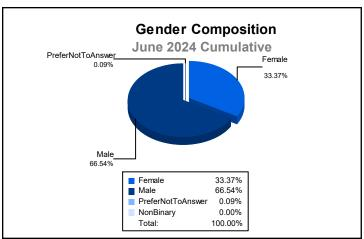
District 322 E As of June 2024 Cumulative

Year	New Clubs	Dropped Clubs	Gain/ Loss Clubs	New Members	Charter Members	Reinstate Members	Transfer Members	Total Member Added	Total Members Dropped	Gain/ Loss Members
2019-2020	9	11	-2	189	243	56	5	493	1,028	-535
2020-2021	9	11	-2	453	246	21	19	739	708	31
2021-2022	20	12	8	468	457	53	10	988	699	289
2022-2023	25	7	18	273	522	63	19	877	704	173
2023-2024	8	4	4	532	183	35	34	784	1,074	-290
Average	14	9	5	383	330	46	17	776	843	-66









MBR0065 Page 2 of 2 8/14/2024 5:23:49PM